

### PIMLICO CONCEPT DEVELOPMENT PLAN

**OCTOBER 2019** 





### INDEX

### 1) DRAWINGS

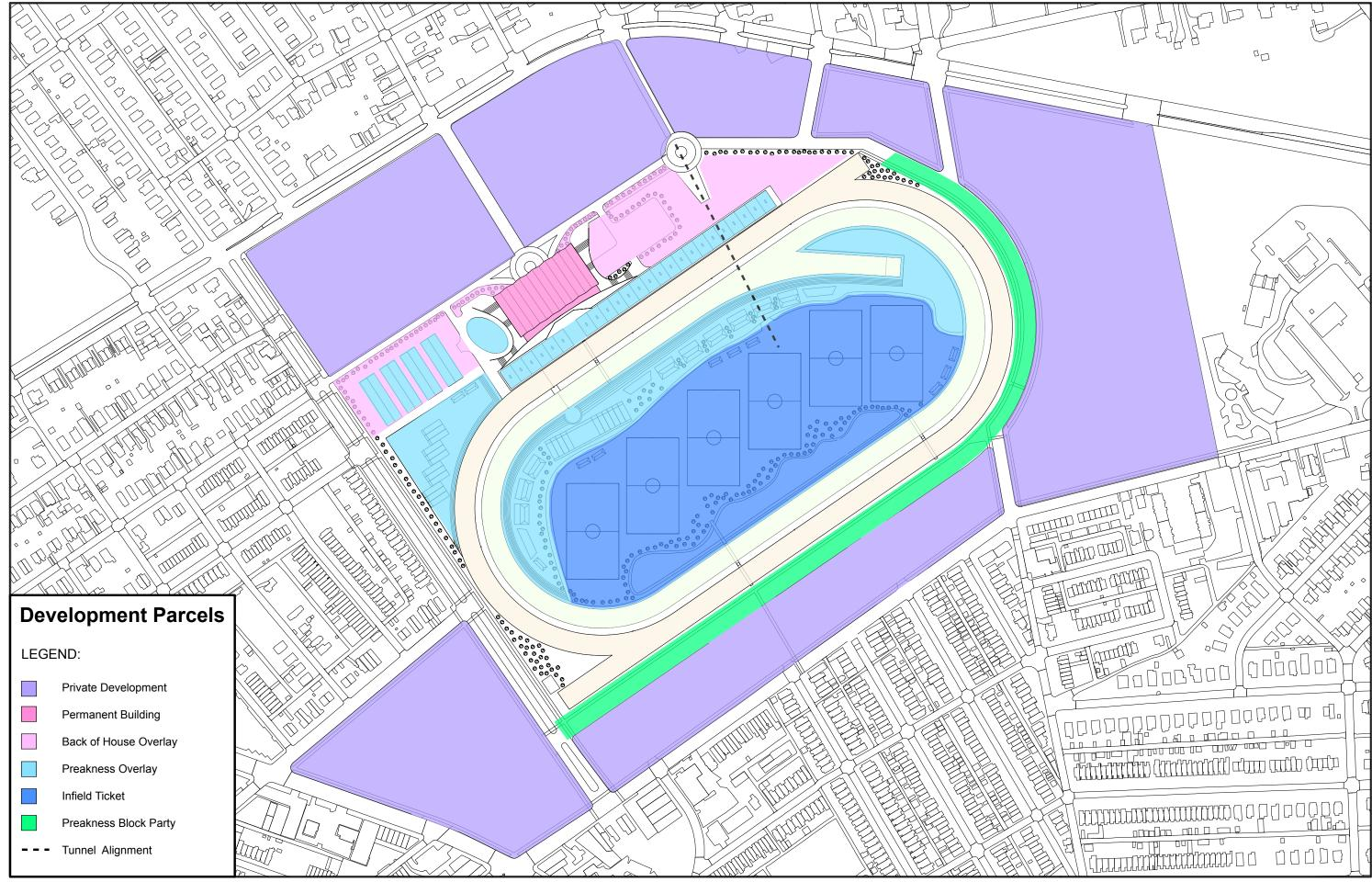
- 1.1 DEVELOPMENT PARCELS
- 1.2 MULTI-USE SITE PLAN
- 1.3 COMMUNITY USE AREA
- 1.4 **COMMUNITY USE IMAGES**
- 1.5 PREAKNESS SITE PLAN
- 1.6 SITE SECTIONS

### 2) REFERENCE IMAGES

- 2.1 COMMUNITY AND EVENT USE IMAGE MATRIX
- 2.2 PREAKNESS IMAGE MATRIX
- 2.3 PREAKNESS PRODUCT LOCATION TEMPORARY SUITES
- 2.4 PREAKNESS PRODUCT LOCATION TRACK VIEW DINING
- 2.5 PREAKNESS PRODUCT LOCATION TRACK VIEW LOUNGE (ENCLOSED)
- 2.6 PREAKNESS PRODUCT LOCATION TRACK VIEW LOUNGE (OPEN AIR)
- 2.7 PREAKNESS PRODUCT LOCATION SEATING WITH HOSPITALITY
- 2.8 PREAKNESS PRODUCT LOCATION PICNIC LAWN
- 2.9 PREAKNESS PRODUCT LOCATION RESERVED SEATING
- 2.10 PREAKNESS PRODUCT LOCATION GENERAL ADMISSION

### **3) RENDERINGS**

- 3.1 PREAKNESS EVENT AERIAL
- 3.2 COMMUNITY USE AERIAL
- 3.3 MULTI-PURPOSE EVENT CENTER PERSPECTIVE DAY
- 3.4 MULTI-PURPOSE EVENT CENTER PERSPECTIVE NIGHT
- 3.5 MULTI-PURPOSE EVENT CENTER PERSPECTIVE COMMUNITY USE
- 3.6 MULTI-PURPOSE EVENT CENTER PERSPECTIVE PREAKNESS EVENT







### **COMMUNITY USE**



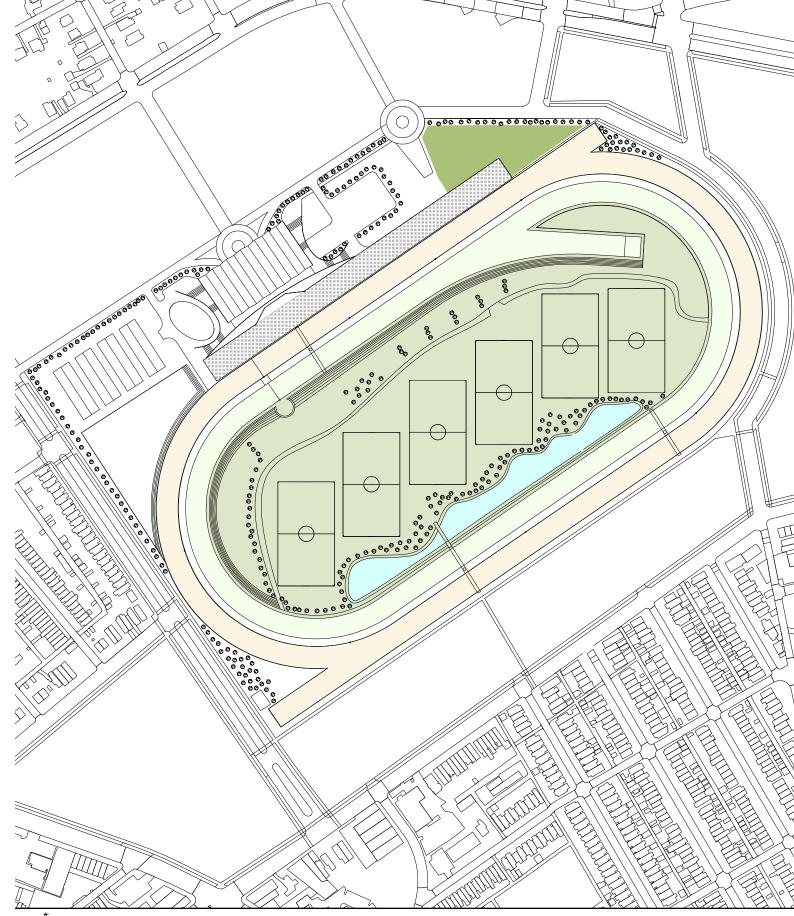






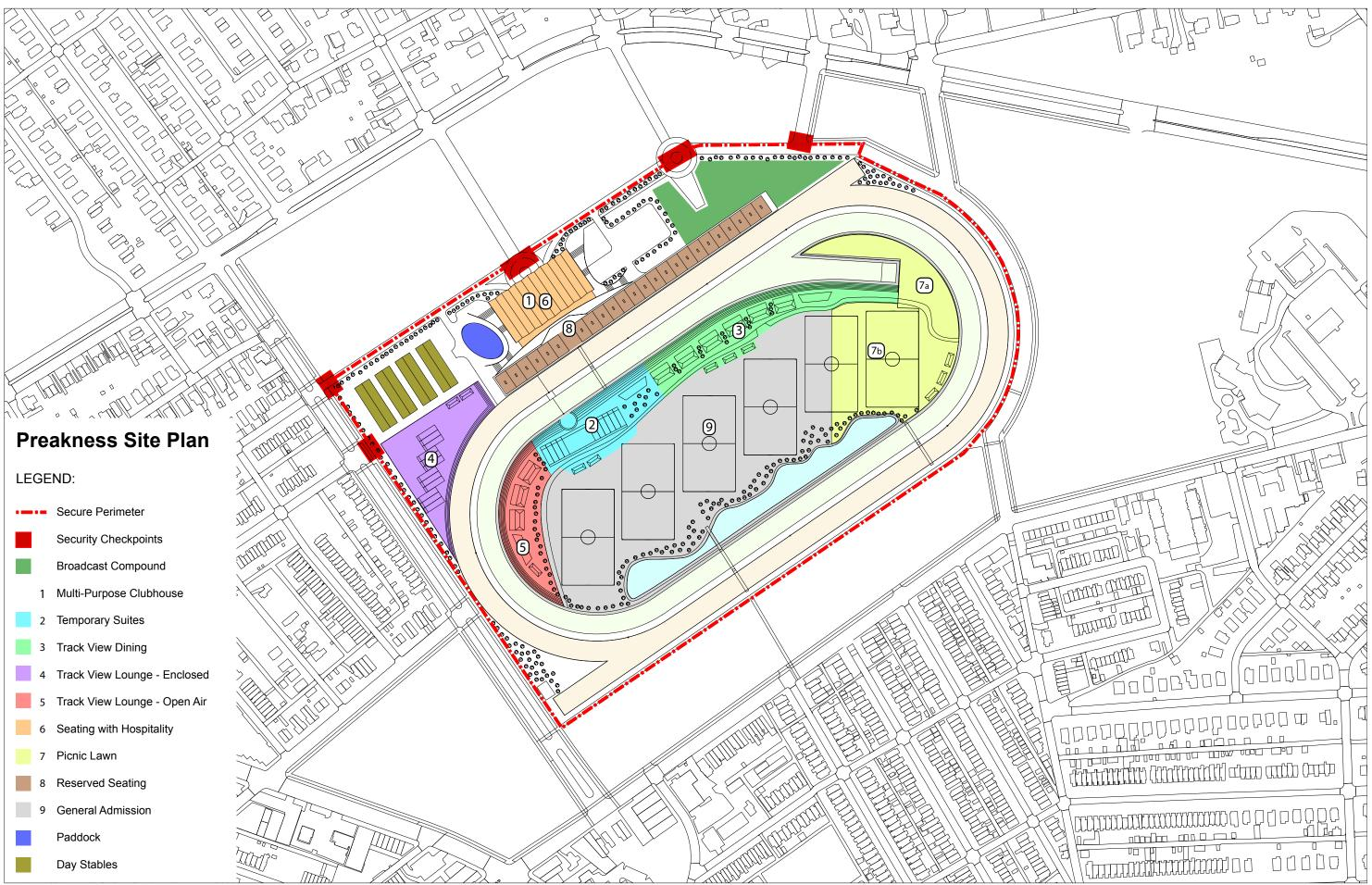




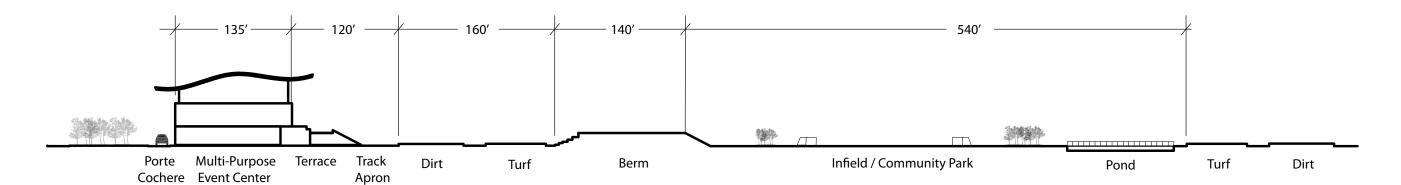




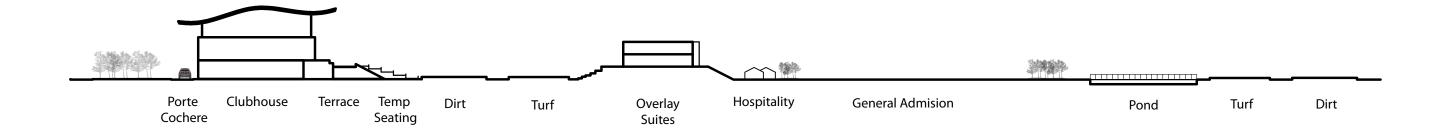
POPULOUS PIMLICO CONCEPT DEVELOPMENT PLAN DATE: OCTOBER 2019 DRAWING: 1.4 COMMUNITY USE

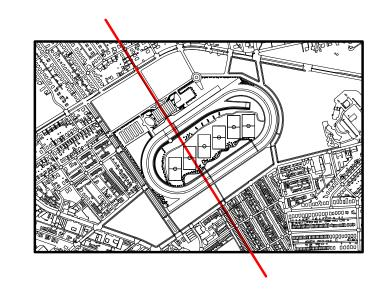



### Community Use Site Section



### **Preakness Site Section**









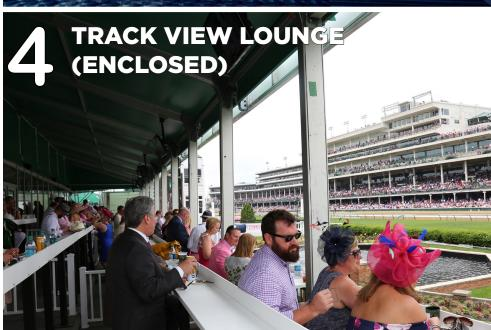
















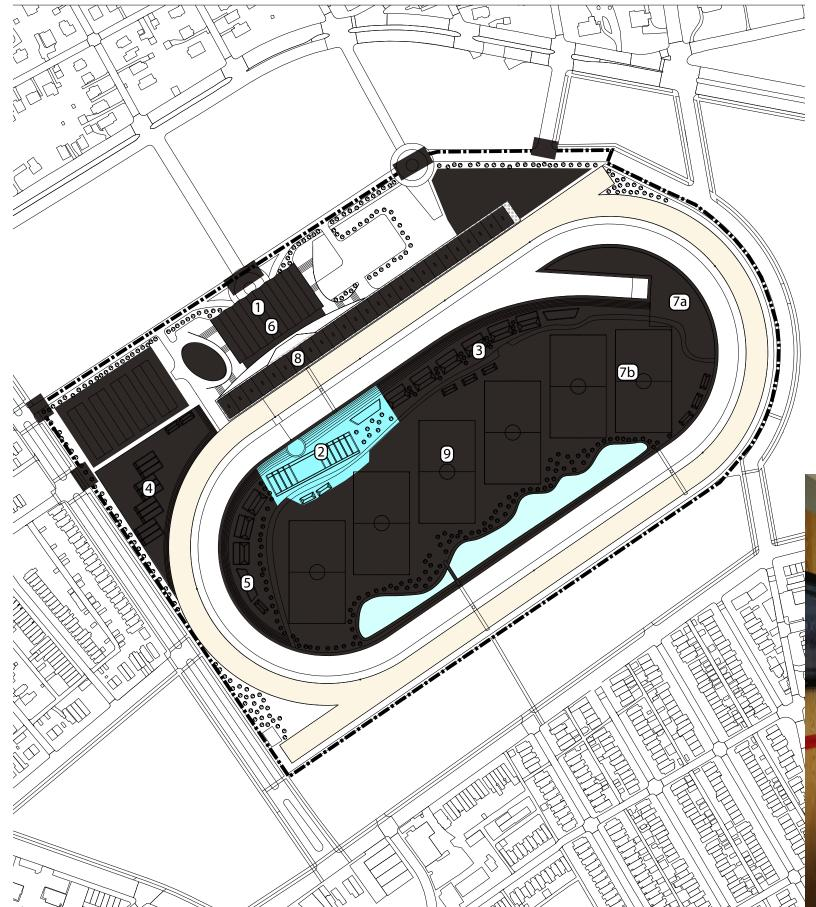






### TEMPORARY SUITES

Temporary multi-level and single level suites are placed in the infield atop the landscape berms, providing sweeping views of the entire track from a single location and creating a race day experience unlike any other in the US. The 2,000 temporary suite seats could be accommodated in a variety of suite types, from smaller private suites of 25 guests to super-suites of over 100 depending on market demand and evolving trends.





# 9

### TRACK VIEW DINING

Track view dining occurs in both the permanent structure and as overlay in the infield along the home stretch, providing an elevated view of the track. The 2,000 track view dining seats could be split between permanent and temporary to provide two or more dining experiences, each with a unique focus and price point.




**DATE: OCTOBER 2019** 

### 7b 9

### TRACK VIEW LOUNGE - ENCLOSED

The temporary enclosed track view lounge seats included as overlay at the first turn provides a less-formal hospitality experience than track view dining while still providing protection from the elements. The 1,500 seats in the enclosed track view lounges allow for a distinct perspective on the races as the horses barrel toward the finish line of each race.



## (7b) 9

### TRACK VIEW LOUNGE - OPEN AIR

The open air track view lounges along the first turn are temporary overlay. They could be offered as a single experience, or broken into multiple lounges to allow differing experiences or a multilounge tickets that would permit guests to experience the races from different hospitality areas over the course of the day. The 2,500 seats accounted for in the product mix require less overlay and infrastructure than the enclosed track view seats as the lounge spaces are integrated in the landscape while the food and beverage areas along with back of house and support spaces should be enclosed for weather protection.



### 7b 9

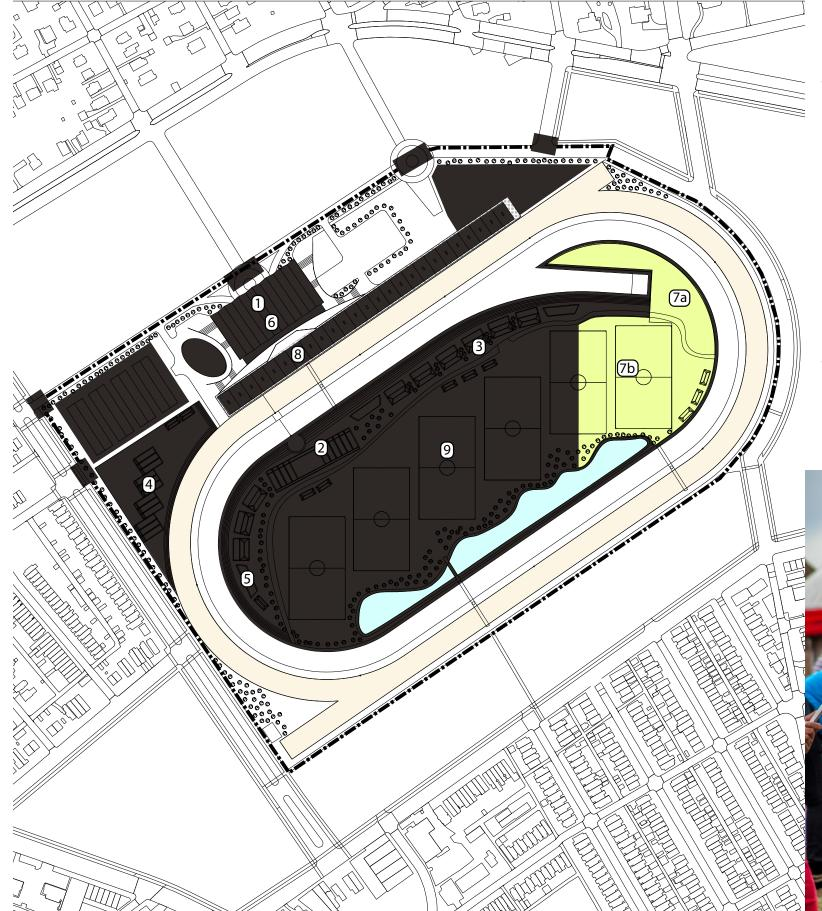
### **SEATING WITH HOSPITALITY**

Seating with hospitality along the front side consists of temporary seating and associated hospitality within the permanent building to reduce the required cost of overlay and leverage the permanent back of house and support facilities. These 3,500 tickets include a fixed seat with a view of the track along with access to a hospitality area that would not need to provide track views to make the most of the available space.



### **PICNIC LAWN**

The two picnic lawns at the infield provide designated picnic areas that could offer add-on food and beverage packages or bring-your-own dining. The area adjacent to the track and between the track and turf chute are overlaid as a picnic ground with tables, benches, and shade from trees or permanent landscape elements while the area at the fields provide blanket sites with a similar food and beverage approach. The 8,000 picnic tickets offer a new to the US take on a day at the races and cater to both families and social groups.





9

### **RESERVED SEATING**

The 12,000 temporary reserved seats along the home stretch at the front side connect the neighborhood and the park throughout the year and provide an elevated view of the track from a fixed seat. Because of the modular nature of temporary seating, it is possible to build only the number of seats required allowing the overlay to be responsive to actual sales in the lead up to the event.



**POPULOUS** 

7b

# 77a

### **GENERAL ADMISSION**

20,000 general admission tickets allow access to the infield where guests can experience racing in a relaxed, informal environment. The overlay to support general admission could include retail food and beverage in temporary tents, or could integrate food and beverage trends like food trucks to provide a guest-friendly experience with less overlay and infrastructure than other seating product options.



DRAWING: 2.10 GENERAL ADMISSION











